





Aragon Photonics produces the most advanced and versatile Subpicometric Optical Spectrum Analyzer, the

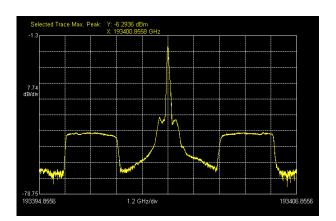
Based on revolutionary Brillouin spectroscopy,

consider a chieves the highest resolving
power and spurious-free dynamic range
thanks to its purely optical filtering, avoiding
artifacts and undesired effects on your
measurements.

BOSA advantages

- ✓ Great performance: 10 MHz pure optical resolution independent of span.
- ✓ Highest spurious-free dynamic range 80dB.

 Maximum reliability with no measurement artifacts.
- Stunning versatility with add-on options: TLS output, Component analyzer with IL & RL, Phase measurement, Full spectral resolved State-Of-Polarization, DGD (PMD), PDL,...
- Packed with advanced functions & software utilities: trace locking, peak-tracking markers, variable resolution, etc...
- Easily automated. Use the Macro Editor tool or the remote control to program your measurements.
 SCIP commands.
- ✓ BOSA100 series compatible with many TLS manufacturers. Low cost series with same high performance, and upgradeable anytime.



BOSA is the perfect tool to characterize OFDM signals and other advanced modulations

BOSA 1001 & 200 series	C band model	C+L band model	
Optical Resolution (@3dB) 2	80fm (10MHz @1550nm)		
Wavelength Range	1525 nm -1565 nm	1525 – 1610 nm	
Wavelength Repeatability	± 1 pm	± 2 pm	
Spurious-Free Dynamic Range ²	>80dB		
Close-in Dynamic Range ²	>40 dB @ ±0.3 pm		
	$>$ 50 dB @ \pm 0.4 pm		
	>60 dB @ ±0.6 pm		
Calibrated Input Power Range	+13 to -70dBm		
Maximum Safe Total Input Power	+20 dBm		
Sensitivity ²	-70dBm/0.1pm		
Power Accuracy ²	±0.5 dB		
Polarization Measurement	Two orthogonal polarization channels		
	(+Option 230) Full state-of-polarization measurement		
Measurement time	1s for 10 nm		
Internal Wavelength Calibrator	C12 HCN	C12HCN + C12 CO + C13 CO	

¹ BOSA 100 specs may depend on the laser model used, please contact support@aragonphotonics.com for information on your laser. Specifications in this table are given for a LUNA Phoenix 1400 tunable laser (C band option) and an Agilent 81640A tunable laser (C+L option).

² Typical values, measured at 0 dBm @ 1550 nm.



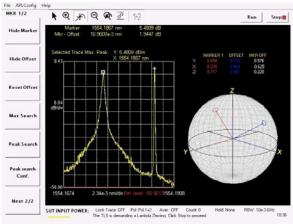


Hold Stop

Option 220 - Component analyzer

This option turns your **BOSA** into a passive component analyzer. Including a high-dynamic range (>70 dB) measurement port synchronized with the TLS sweep, the response of optical filters, Bragg gratings, etc. can be measured.

Connect a passive optical device between the AUX Output and AUX Input ports of your **BOSA** and the spectral profile of insertion loss (IL) and return loss (RL) of your passive optical devices can be measured with great detail and precision.



Option 230 - Polarimetry extension

N Q ★ Q ® 3 12

om GHz

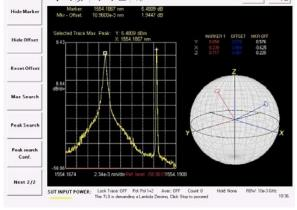
Center

Span

Maximum t Center

Turn your BOSA into the most advanced tool for polarization analysis.

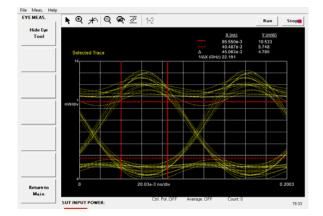
When using the optical spectrum analysis module with option 230 activated, spectrally-resolved state of polarization (SOP) can be measured. Use markers to measure polarization differences between different light sources or different spectral components or plot the evolution of the SOP with wavelength to measure DGD. Option 230 also enables PDL measurement for passive devices.



Option 300 - Phase measurement

Aragon Photonics' BOSA Option 300 (BOSAPHASE) turns the BOSA into an Optical Complex Spectrum Analyzer (OCSA) that still uses the 10MHz resolution from his brother BOSA and takes advantage of the Brillouin effect to obtain the optical phase of modulated signals.

Working with a Pulse Pattern Generator (PPG) BOSA Phase provides Time domain information useful to characterize new optical advanced modulation formats in a reliable and fast measurement equipment. Measure the eyediagram, constellation and time-resolved chirp of your signals.





C/Prado 5, local. 50009, Zaragoza (Spain). Tel: +34 976 35 99 72 / Fax: +34 976 40 20 22 info@aragonphotonics.com


www.ARAGONPHOTONICS.COM

Your local contact:



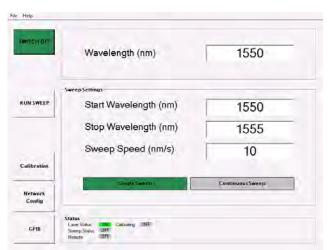
Options for 200 series

Integrated in the same mainframe, BOSA options add multiple measurement capabilities to your unit, making it a real all-terrain instrument for your research lab. Additional measurement modes with specific software can be selected when options are installed.



Option 210 - Tunable laser output

This option provides access to the internal tunable laser source included in BOSA200 series so that it can be used for additional applications. BOSA TLS is a high-quality external cavity laser with very good scanning performance. It can be controlled through GPIB or Ethernet interfaces with SCPI commands.

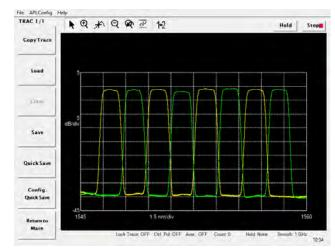


BOSA option 210	C band model	C+L band model	
Wavelength range	1516-1565	1520-1630	
Scanning repeatability	±1.5 pm	±2 pm	
Tuning speed	1-100 nm/s		
Output power	> 1 mW		
Side-mode suppression	>43 dB	>45 dB	
Relative intensity noise	<-145 dB/Hz	<-140 dB/Hz	
Laser linewidth	<1 MHz		
Trigger output	BNC (others on request)		

Option 220 - Component analyzer

This option turns your BOSA into a passive component analyzer (option 210 is required). Including a high-dynamic range (>70 dB) measurement port synchronized with the TLS sweep, the response of optical filters, Bragg gratings, etc. can be measured.

Connect a passive optical device between the AUX Output and AUX Input ports of your **DOSA** and the spectral profile of insertion loss (IL) and return loss (RL) of your passive optical devices can be measured with great detail and precision thanks to the benefits of **DOSA** technology.



BOSA option 220	C band model	C+L band model	
Wavelength range	1516-1565 nm	1521-1630 nm	
Wavelength accuracy	±1 pm	±2 pm	
Power accuracy	±0.2 dB		
Polarization measurement	2 orthogonal polarization states (+Option 230) Pol. Dependent Losses		
Output power	>0 dBm		
Sensitivity (IL)	-70 dBm		
Calibrated input range	+10 dBm to -70 dBm		
Sensitivity (RL)	-45 dBm		
Measurement time	1s for 10 nm		

Option 220 has its own optimized measurement GUI but also shares many of the advanced functionalities of BOSA:

- Fully programmable with SCPI commands through GPIB or Ethernet interfaces. Build you own monitoring applications easily!
- Internal reference gas cell for wavelength referencing and locking allows great accuracy.
- Simultaneous measurement of insertion and return losses.
- Dual polarization scanning for PDL-independent measurement.